

(ITEM 509.2)

<u>NOTE</u>

CONSTRUCTION JOINT (TYP.)

BRIDGE SHEET 2 AND 3 OF 21)

* DUE TO THE CURVATURE OF THE SOUNDWALL BARRIER THESE DISTANCES MAY VARY SLIGHTLY. SEE THE SOUNDWALL BARRIER REINFORCMENT PLAN, BRIDGE SHEET 10 OF 21 FOR CONSTRUCTION JOINT AND EXPANSION JOINT LAYOUT. SEE GENERAL NOTES.

<u>ELEVATION - SOUNDWALL</u>

SCALE $\frac{3}{8}$ " = 1'-0"

 $*6'-4'_2"\pm$

(TYP.)

SAMPLE PLAN DATE: 08-2004

3'-6" Ø CAST-IN-PLACE

FOOTING (ITEM 509.2)

SECTION A-A

SCALE 3/8" = 1'-0"

(ITEM 206.1)

PAY LIMITS OF

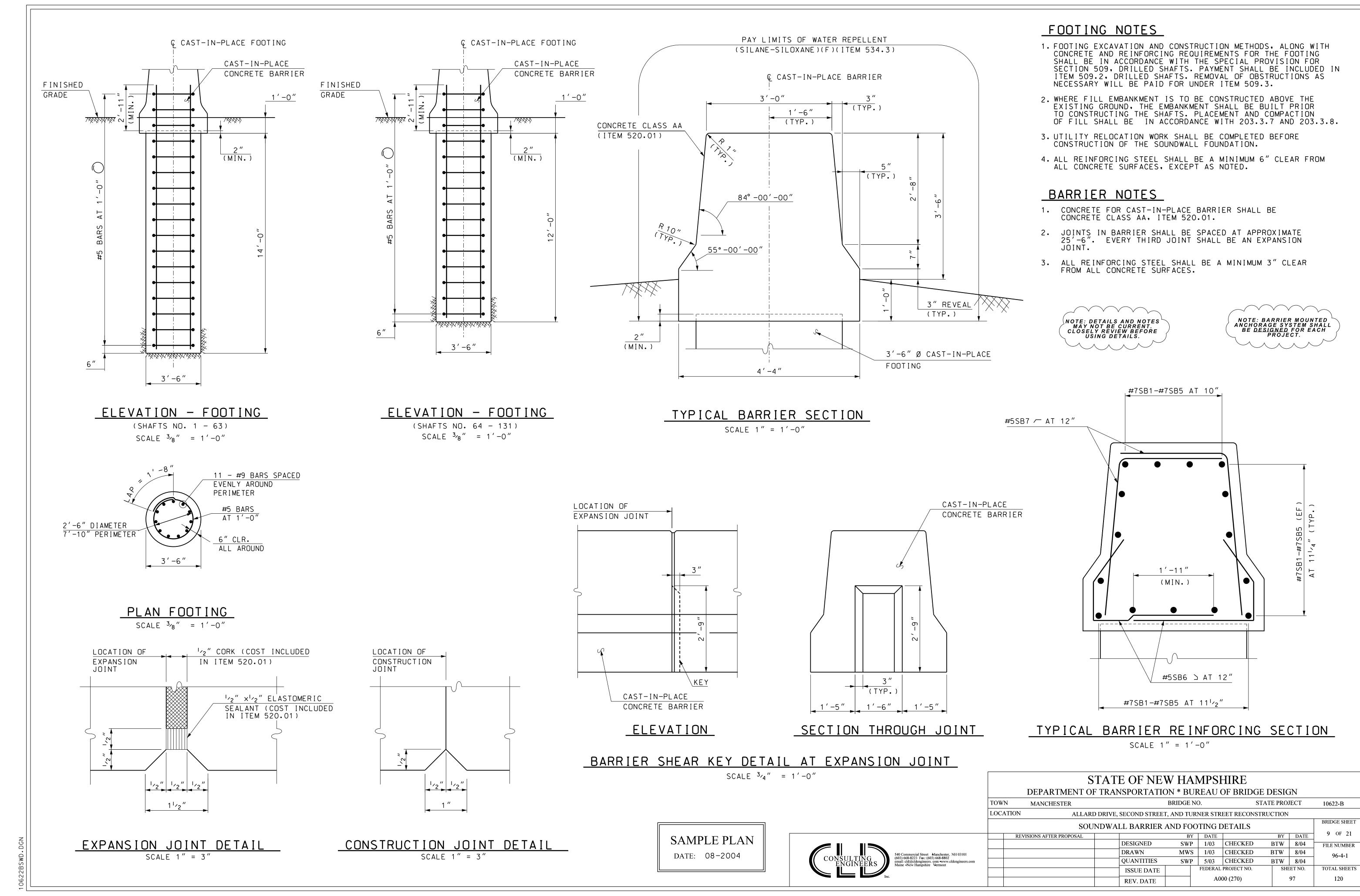
(F)(ITEM 203.6)

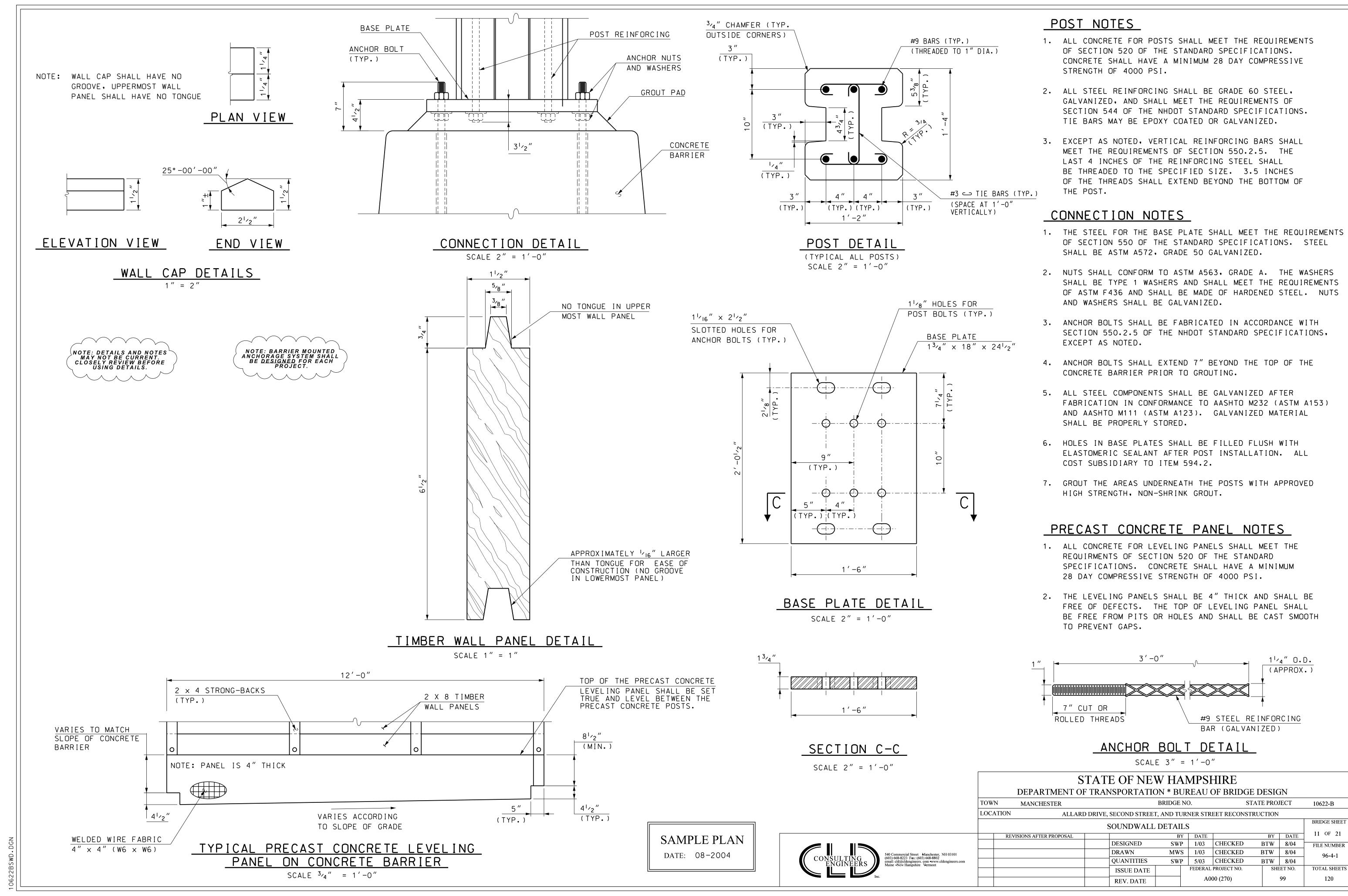
TOWN

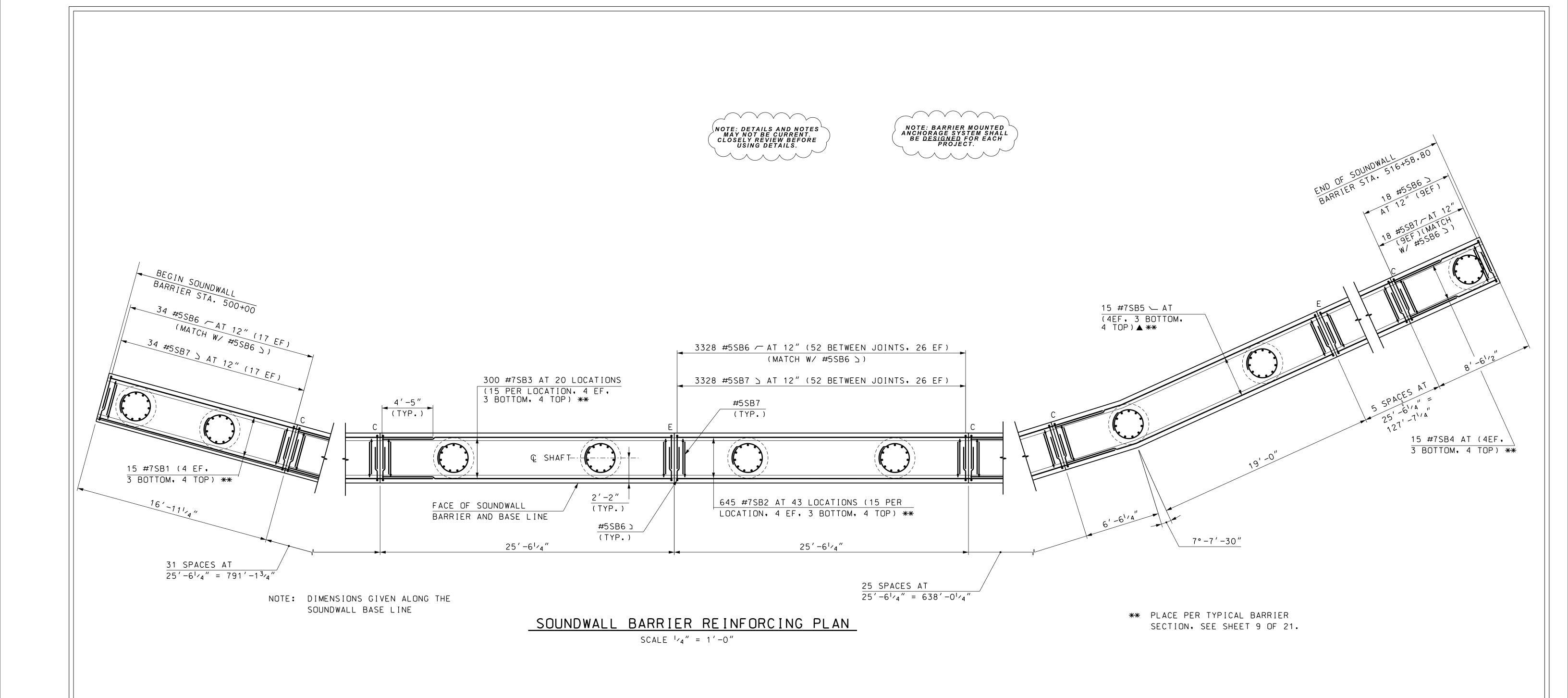
EMBANKMENT-IN-PLACE

STATE OF NEW HAMPSHIRE DEPARTMENT OF TRANSPORTATION * BUREAU OF BRIDGE DESIGN BRIDGE NO. STATE PROJECT 10622-B MANCHESTER ALLARD DRIVE, SECOND STREET, AND TURNER STREET RECONSTRUCTION

LOCATION BRIDGE SHEET SOUNDWALL PLAN AND ELEVATION 8 OF 21 REVISIONS AFTER PROPOSAL BY DATE BY DATE DESIGNED SRP 1/03 CHECKED BTW 8/04 FILE NUMBER DRAWN MWS | 1/03 | CHECKED BTW 8/04 SRP | 5/03 | CHECKED QUANTITIES BTW 8/04 TOTAL SHEETS FEDERAL PROJECT NO. **ISSUE DATE** SHEET NO. A000 (270) 120 REV. DATE







<u>LEGEND</u>

NF = NEAR FACE

FF = FAR FACE

EF = EACH FACE

E = EXPANSION JOINT

C = CONTRACTION JOINT

SAMPLE PLAN DATE: 08-2004

STATE OF NEW HAMPSHIRE DEPARTMENT OF TRANSPORTATION * BUREAU OF BRIDGE DESIGN							
TOWN MANCHESTER	BRIDGE NO.			STA	STATE PROJECT		10622-B
LOCATION ALLARD DRIVE, SECOND STREET, AND TURNER STREET RECONSTRUCTION							
SOUNDWALL BARRIER REINFORCEMENT PLAN							BRIDGE SHEET
REVISIONS AFTER PROPOSAL		BY	DATE		BY	DATE	10 OF 21
	DESIGNED	SWP	1/03	CHECKED	BTW	8/04	FILE NUMBER
	DRAWN	MWS	1/03	CHECKED	BTW	8/04	96-4-1
	QUANTITIES	SWP	5/03	CHECKED	BTW	8/04	90-4- 1
	ISSUE DATE		FEDERAL	PROJECT NO.	SHI	EET NO.	TOTAL SHEETS
	REV. DATE		A000 (270)			98	120