
## **Construction Cost Index**

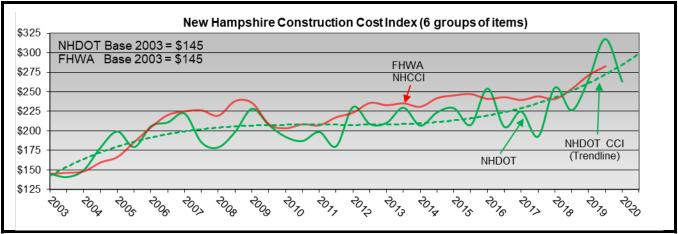
New Hampshire Department of Transportation



New Hampshire DOT Bureau of Construction 2<sup>nd</sup> Half, 2019

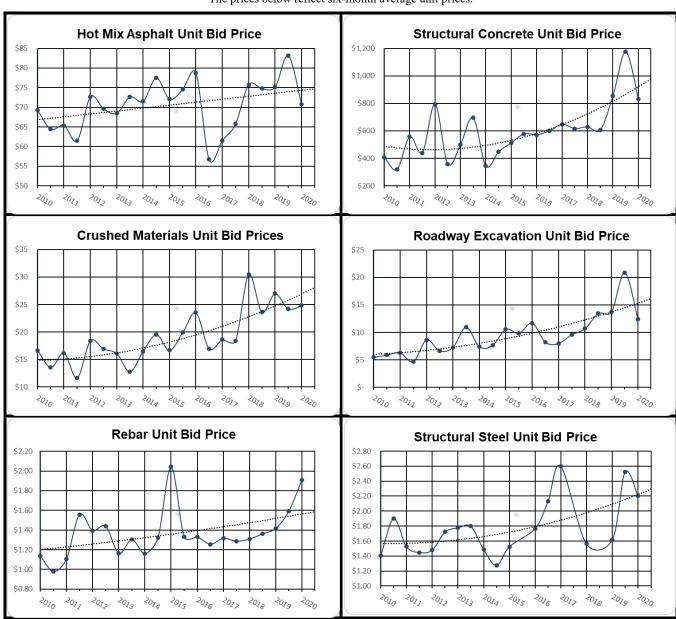


Volume 14, No. 2 December 31<sup>st</sup>, 2019



The graph above displays the average changes every 6 months of the six item groups as displayed below. The FHWA NHCCI number for the current period shall not be finalized for another 6 months.

The prices below reflect six-month average unit prices.



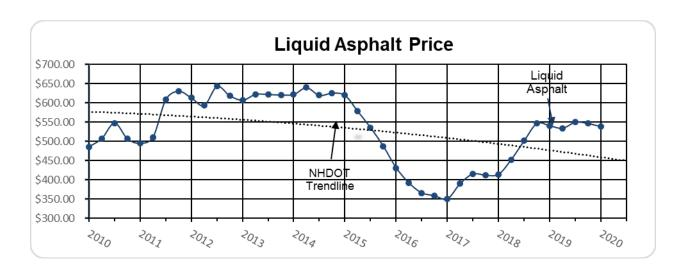
Volume 14, No. 2 December 31<sup>st</sup>, 2019

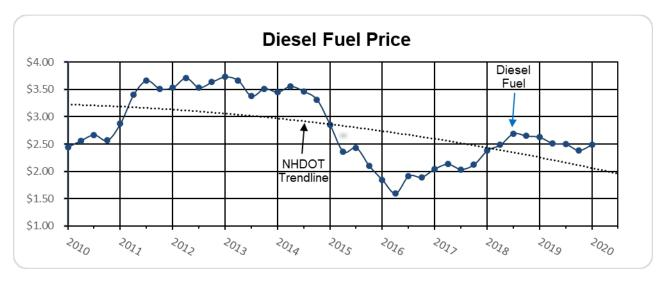
The New Hampshire CCI for the second half of 2019 closed at (263), down from (266) for the second half of 2018. 2019 saw a mid year high of (318). The second half of 2019 average price for roadway excavation of \$12.38 was down \$1.33 cents and 9.7% from 2018. Crushed material was down 7.9% from \$26.99 to \$24.87. With one project bid, structural steel rose 36% from the second half of 2018 of \$1.62 to an end of year average of \$2.20. Hot mix asphalt dropped 5.9% to \$70.71. The structural concrete ended the year at \$830.65 down 2.8%. Reinforcing steel was up 49 cents to \$1.91, a 34.5% increase.

The following Components (weighted as shown) are used to compute the NHDOT CCI.	
Crushed Material	14.48%
Hot Mix	49.27%
Roadway Excavation	12.43%
ReBar	3.50%
Steel	10.14%
Concrete	10.18%

Fuel price dropped 14 cent to \$2.49 showing a price reduction of 5.41% for all of 2019. The 2019 fourth quarter average asphalt price was down 0.46% or \$2.50 from the 2018 fourth quarter average with an ending price of \$538.83.

## NHDOT Fuel & Liquid Asphalt Prices





## Bureau of Construction Performance Measures

Compiled by State Fiscal Year FY20
July 1<sup>st</sup> thru December 31<sup>st</sup>

