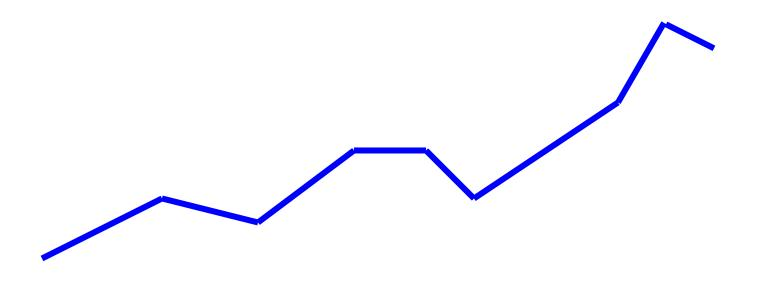
# **Construction Cost Index**

New Hampshire Department of Transportation

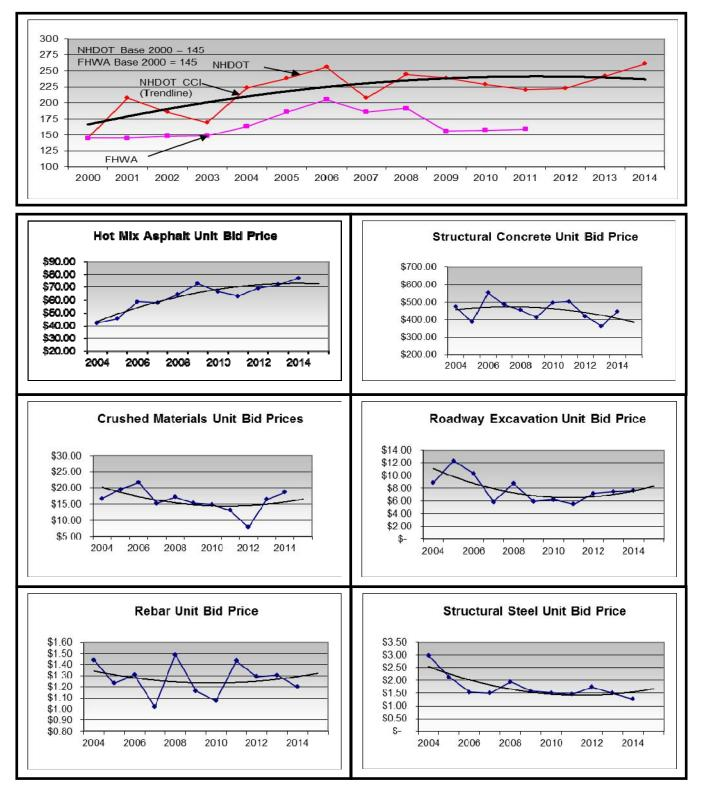


New Hampshire DOT Bureau of Construction 2<sup>nd</sup> Quarter, 2014



## **Construction Cost Indices for the 1<sup>st</sup> Half of 2014**

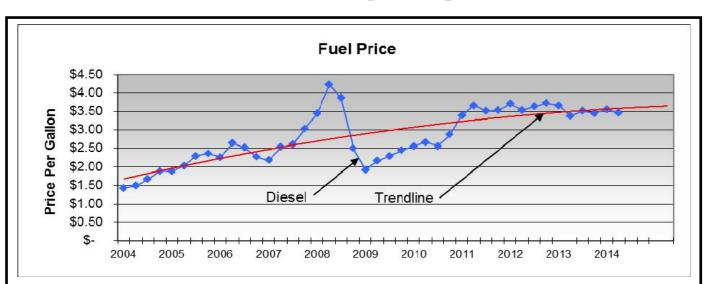
NHDOT Base 2000 = 145; FHWA Base 2000 = 145



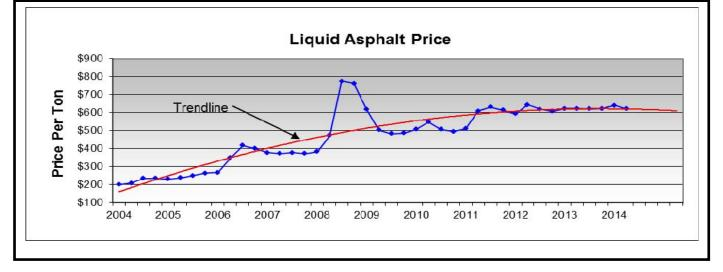
The Index has shown steady growth for the last 4 quarters. The  $2^{nd}$  Quarter of 2014 shows the CCI at an all-time high of 261 which is up 7.8% from the end of 2013. Fuel and Asphalt prices are near \$3.50 and \$620.00 respectively and in general have been level since the first quarter of 2011. Out of the 6 material categories tracked, 4 finished the quarter up in price and 2 finished down. Crushed Material is up 13.7% and has been trending steadily upward since 2012 while Structural Concrete was up 23% as part of a rebound following a 3 year slide. Hot Mix Asphalt was up 7.3% at \$77.15/ton. Roadway Excavation was up 2.0% to \$7.60 and has been rising steadily since 2011.

The following Components (weighted as shown) are used to compute the NHDOT CCI:	
Hot Mix Asphalt Crushed Material Roadway Excavation Steel Concrete	45% 15% 13% 11% 12%
ReBar	4%

Structural Steel is trending down to \$1.26, falling (17%) below the 5 year average of \$1.51.







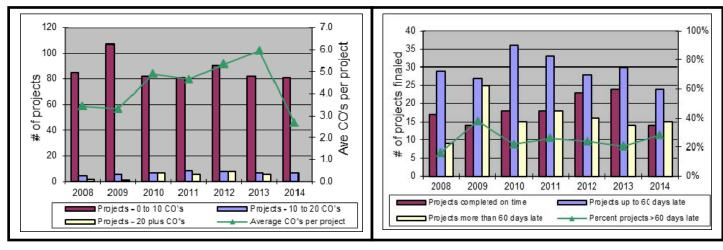
## **Construction Bureau Performance Measures**

**Compiled by State Fiscal Year** 

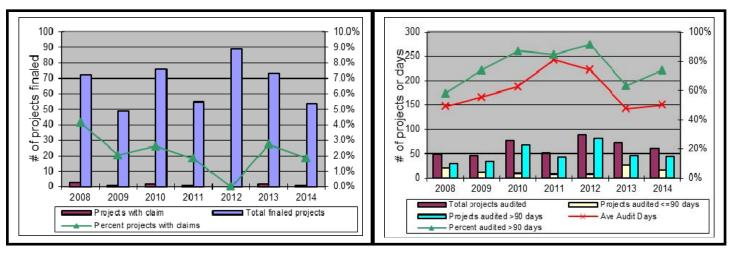
### **CHANGE ORDERS**

#### **CONTRACT DURATION**

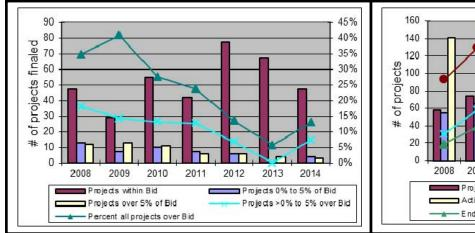
**PROJECT AUDIT** 



**CONTRACTOR CLAIMS** 



**BIDS vs. FINAL AMOUNTS** 



**PROJECT ACTIVITY** 

