
Construction Cost Index

New Hampshire Department of Transportation



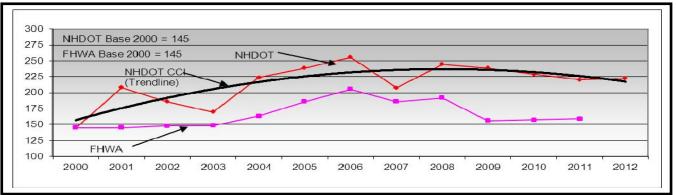
New Hampshire DOT Bureau of Construction 4th Quarter, 2012

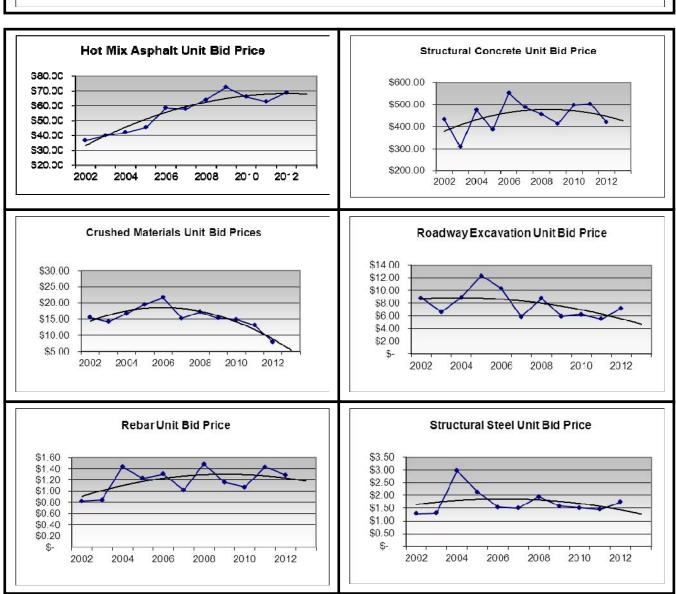


Volume 7, No. 2 January 1, 2013

Construction Cost Indices for the 2nd Half of 2012

NHDOT Base 2000 = 145; FHWA Base 2000 = 145



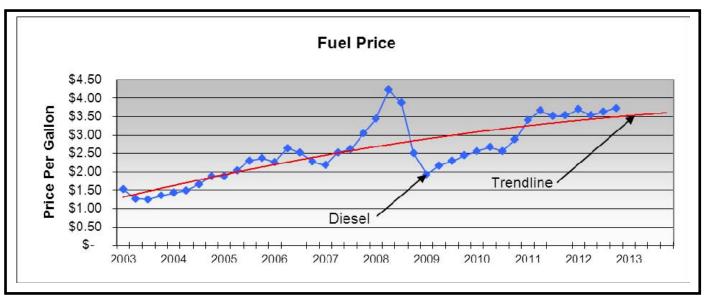


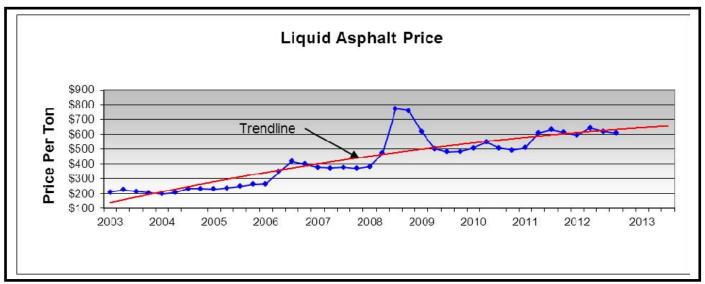
Volume 7, No. 2 4th Quarter 2012

The 3 year downward trend of the Index ended with the 2012 construction season with the CCI index at 222. The index is still trending slightly downward and is down 10% since 2008. Fuel and Liquid Asphalt prices have also been level since the second quarter of 2011 ending this most recent period at \$3.73 and \$607.50 respectively. Out of the 6 categories tracked, 3 finished the year up and 3 finished down. Crushed Material and Roadway Excavation were the biggest movers for the year and were down 39% and 17% respectively. Hot Mix Asphalt finished the year up 10% at \$70/ton. Roadway Excavation rebounded to \$7.19/cy and was up by 30%.

The following Components (weighted as shown) are used to compute the NHDOT CCI:	
Hot Mix Asphalt	43%
Crushed Material	15%
Roadway Excavation	14%
Steel	13%
Concrete	11%
ReBar	4%

NHDOT Fuel & Liquid Asphalt Prices



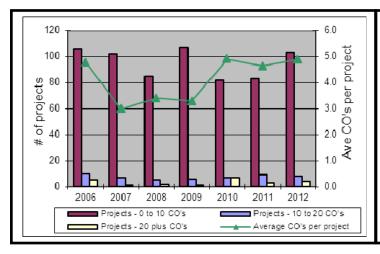


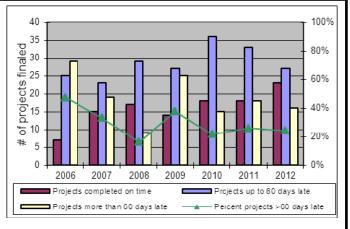
Construction Bureau Performance Measures

Compiled by State Fiscal Year

CHANGE ORDERS

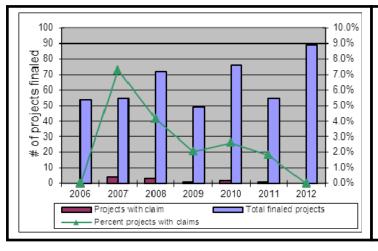
CONTRACT DURATION

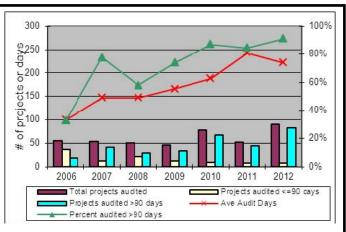




CONTRACTOR CLAIMS

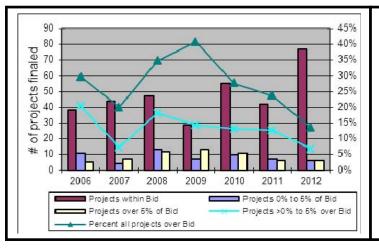
PROJECT AUDIT

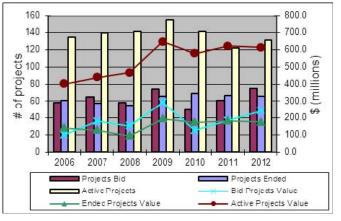




BIDS vs. FINAL AMOUNTS

PROJECT ACTIVITY





Volume 7, No. 2 4th Quarter 2012