
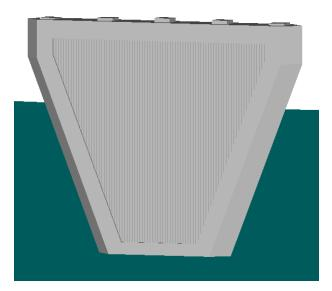


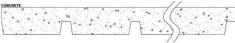
1. Hammer Head – Rounded



Type B: Vertical Line Form liner








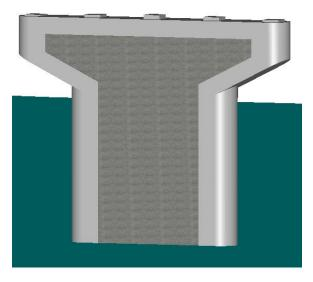




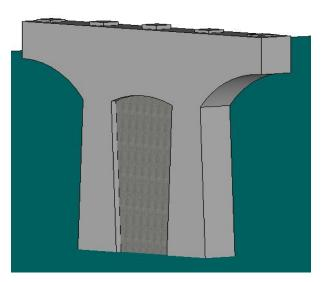
3. "V"



1. Hammer Head – Rounded



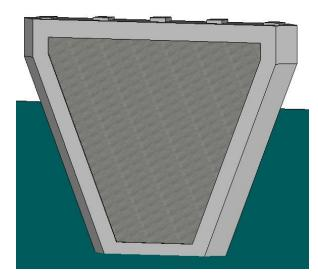
2. Hammer Head – Semi Rounded



3. Two - Column with Solid Infill Wall


Note: Two Column view is slightly different from others to better show the intended 1' inset of the infill wall. All other pier types intended to have 3" inset.

Type C: Rough Surface Form liner



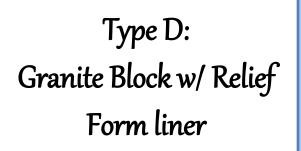







1. Solid Wall



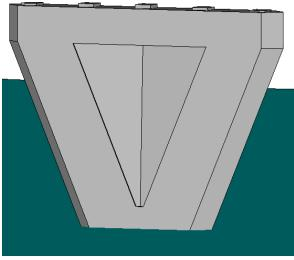




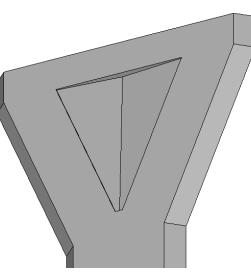
1. Solid Wall



Type E: Granite Block Smooth Rustication



1. "V" View 1



View 2



Type F: Sloped Inset



Granite Block w/ Relief on any other pier type



Dry Laid Stone



Vertical Lines Rough

Other Options